



Total Cases Opened FY 2018 Divisions 1 & 3

Less Than 186

451 - 2,050

4,501 - 7,250

Region 1 - Kalispell

2018 Opened Cases

Total Cases

450 - 2,050

• Less than 186

2,051 - 4,500

186 - 450

Division 1

Attorneys: 21.0
Support Staff: 8.0
Investigators: 3.0
Social Workers: 1.0

Contract Attorneys: 38.0

Division 3

Attorneys: 0.5 Support Staff: 0.0 Investigators: 0.0

Total Cases Opened FY18: 5,001

· District Cases Opened: 2,014

· Cases Opened Courts of Limited Jurisdiction: 2,987

Number of District Courts: 4

Number of Courts of Limited Jurisdiction: 16

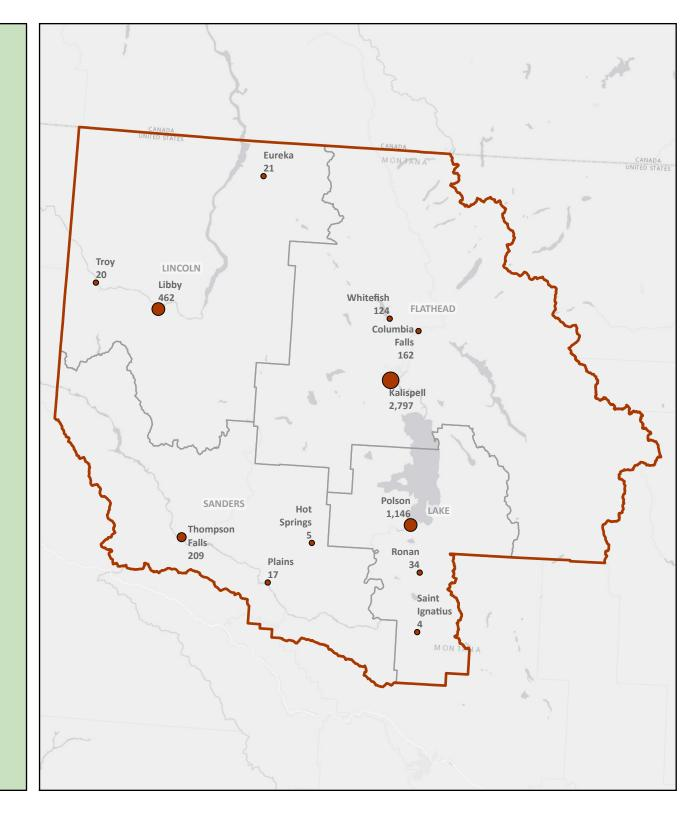
Number of Treatment Courts: 1

Regional Demographics

2018 Total Population: 163,590 2018 Poverty Pop.*: 26,671 Area (sq. mi.): 13,375

Population Density per sq. mi.: 12.23





Region 2 - Missoula

2018 Opened Cases

Total Cases

450 - 2,050

• Less than 186

2,051 - 4,500

Division 1

Division 3 Attorneys: 26.0 Attorneys: 7.0 Support Staff: 10.0 Support Staff: 1.0 Investigators: 4.0 Investigators: 1.0

Social Workers: 2.0 Contract Attorneys: 58.0

Total Cases Opened FY18: 5,851

· District Cases Opened: 2,251

· Cases Opened Courts of Limited Jurisdiction: 3,600

Number of District Courts: 3

Number of Courts of Limited Jurisdiction: 10

Number of Treatment Courts: 4

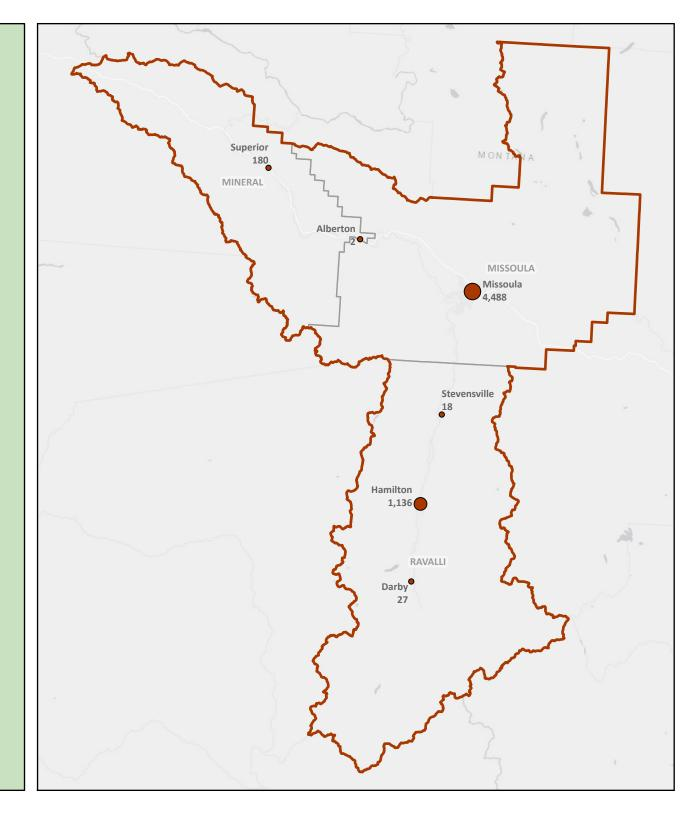
Regional Demographics

2018 Total Population: 167,413 2018 Poverty Pop.*: 27,757

Area (sq. mi.): 6,242

Population Density per sq. mi.: 26.82





Region 3 - Great Falls

2018 Opened Cases

Total Cases

186 - 450

Less than 186

2,051 - 4,500

Division 1

Division 3 Attorneys: 14.0 Attorneys: 1.0 Support Staff: 7.0 Support Staff: 0.0 Investigators: 1.0 Investigators: 0.0

Social Workers: 1.0 Contract Attorneys: 56.0

Total Cases Opened FY18: 4,132

· District Cases Opened: 2,262

· Cases Opened Courts of Limited Jurisdiction: 1,870

Number of District Courts: 5

Number of Courts of Limited Jurisdiction: 16

Number of Treatment Courts: 3

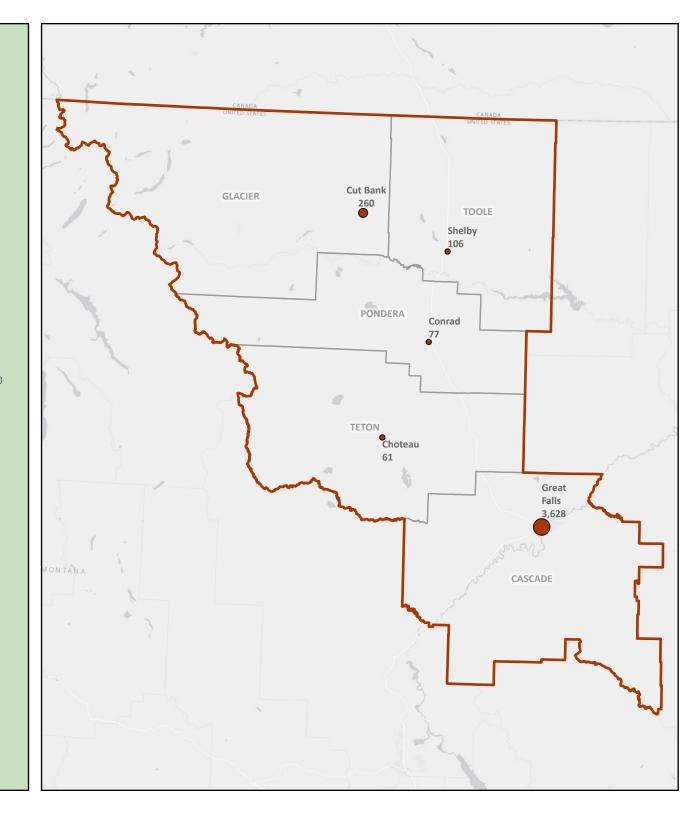
Regional Demographics

2018 Total Population: 113,919 2018 Poverty Pop.*: 19,459

Area (sq. mi.): 11,627

Population Density per sq. mi.: 9.80





Region 4 - Helena

2018 Opened Cases

Total Cases

2,051 - 4,500

Division 3

• Less than 186

Division 1

Attorneys: 13.5 Attorneys: 1.0 Support Staff: 5.0 Support Staff: 1.0 Investigators: 2.0 Investigators: 0.0

Social Workers: 1.0 Contract Attorneys: 44.0

Total Cases Opened FY18: 2,780

· District Cases Opened: 1,261

· Cases Opened Courts of Limited Jurisdiction: 1,519

Number of District Courts: 3

Number of Courts of Limited Jurisdiction: 8

Number of Treatment Courts: 2

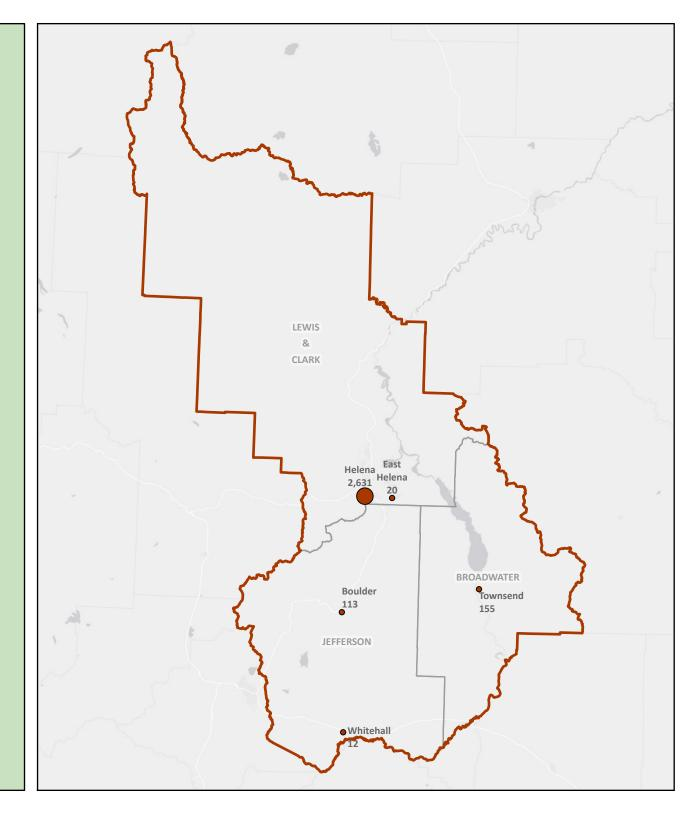
Regional Demographics

2018 Total Population: 86,582 2018 Poverty Pop.*: 9,829

Area (sq. mi.): 6,396

Population Density per sq. mi.: 13.54





Region 5 - Butte

2018 Opened Cases

Total Cases

186 - 450

• Less than 186

450 - 2,050

Division 1

Division 3 Attorneys: 10.0 Attorneys: 1.0 Support Staff: 4.0 Support Staff: 0.0 Investigators: 1.0 Investigators: 0.0

Social Workers: 0.0 Contract Attorneys: 66.0

Total Cases Opened FY18: 2,465

· District Cases Opened: 1,183

· Cases Opened Courts of Limited Jurisdiction: 1,282

Number of District Courts: 6

Number of Courts of Limited Jurisdiction: 14

Number of Treatment Courts: 3

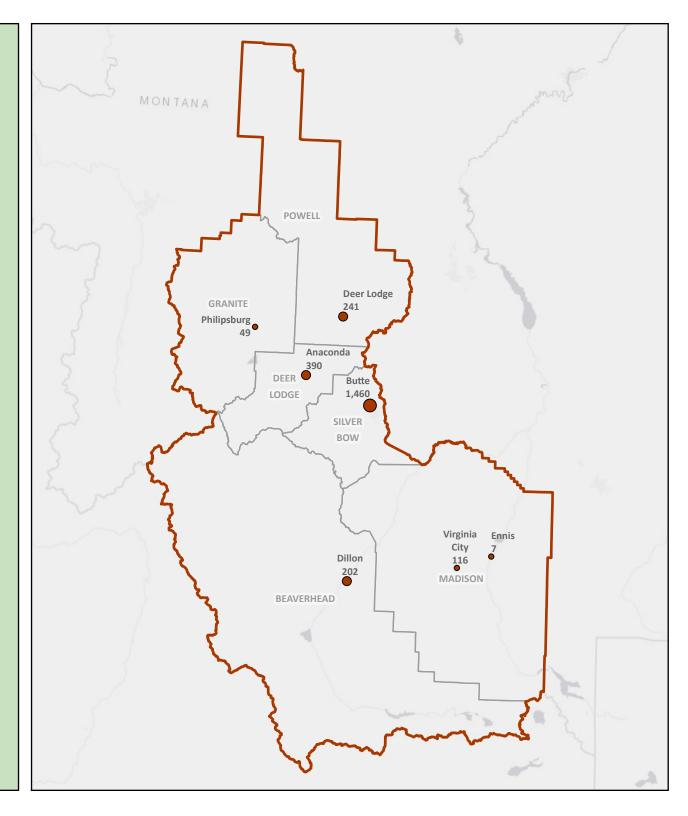
Regional Demographics

2018 Total Population: 72,136 2018 Poverty Pop.*: 12,476

Area (sq. mi.): 14,701

Population Density per sq. mi.: 4.91





Region 6 - Havre

2018 Opened Cases

Total Cases

450 - 2,050

• Less than 186

Division 1

Attorneys: 5.0 Support Staff: 3.0 Investigators: 1.0

Social Workers: 0.0 Contract Attorneys: 41.0

Division 3

Attorneys: 0.0 Support Staff: 0.0 Investigators: 0.0

Total Cases Opened FY18: 1,295

· District Cases Opened: 616

· Cases Opened Courts of Limited Jurisdiction: 679

Number of District Courts: 6

Number of Courts of Limited Jurisdiction: 16

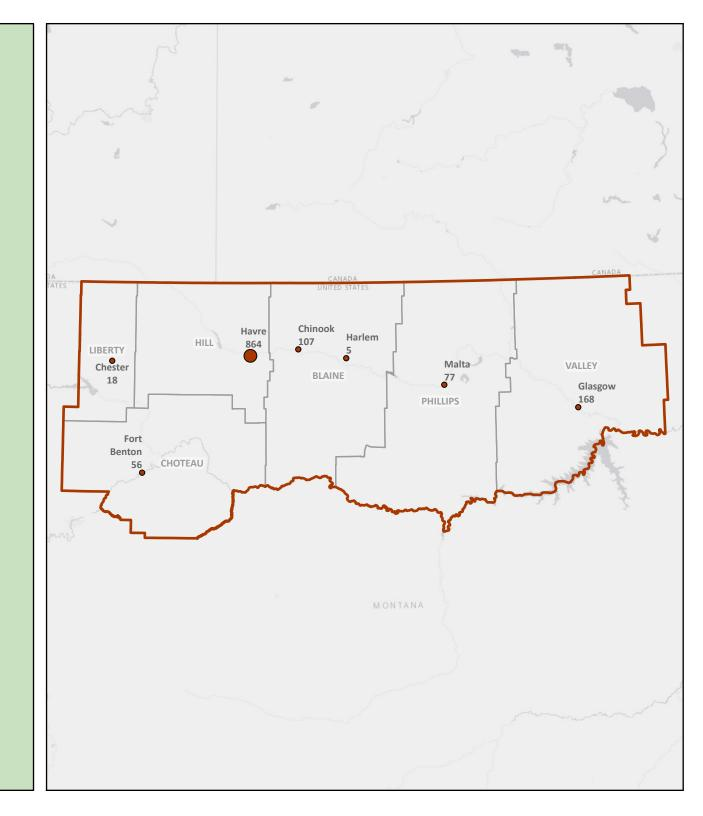
Number of Treatment Courts: 2

Regional Demographics

2018 Total Population: 42,678 2018 Poverty Pop.*: 8,490 Area (sq. mi.): 22,873

Population Density per sq. mi.: 1.87





Region 7 - Lewistown

2018 Opened Cases

Total Cases

186 - 450

• Less than 186

Division 1

Attorneys: 2.0 Support Staff: 2.0 Investigators: 0.0

Social Workers: 0.0 Contract Attorneys: 41.0

Division 3

Attorneys: 0.0 Support Staff: 0.0 Investigators: 0.0

Total Cases Opened FY18: 514

· District Cases Opened: 323

· Cases Opened Courts of Limited Jurisdiction: 191

Number of District Courts: 7

Number of Courts of Limited Jurisdiction: 17

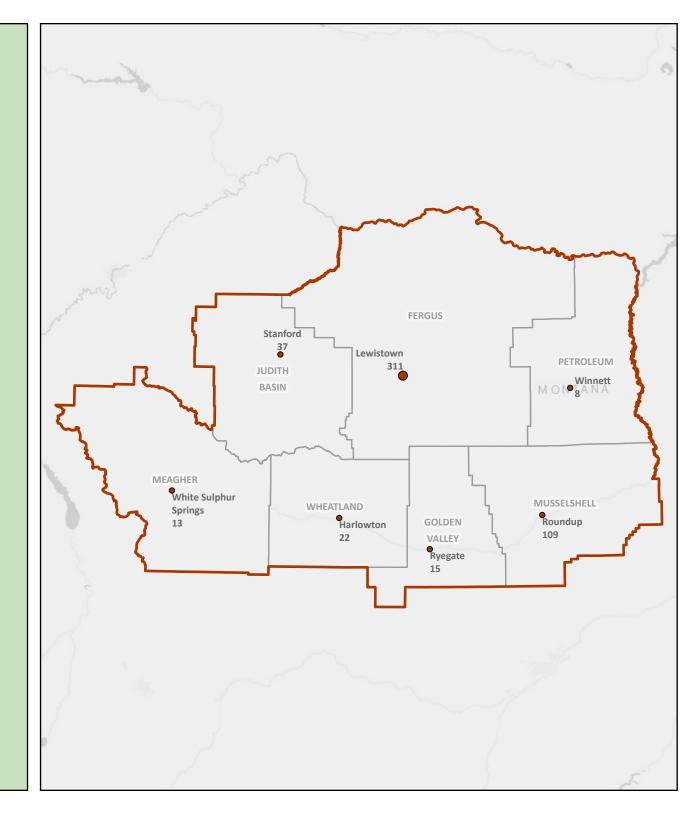
Number of Treatment Courts: 0

Regional Demographics

2018 Total Population: 23,568 2018 Poverty Pop.*: 3,534 Area (sq. mi.): 14,765

Population Density per sq. mi.: 1.60





Region 8 - Bozeman

2018 Opened Cases

Total Cases

186 - 450

Division 3

Attorneys: 1.0

Support Staff: 0.0

Investigators: 0.0

• Less than 186

2,051 - 4,500

Division 1

Attorneys: 12.0 Support Staff: 6.0 Investigators: 2.0

Social Workers: 1.0 Contract Attorneys: 33.0

Total Cases Opened FY18: 2,762

· District Cases Opened: 919

· Cases Opened Courts of Limited Jurisdiction: 1,843

Number of District Courts: 3

Number of Courts of Limited Jurisdiction: 10

Number of Treatment Courts: 2

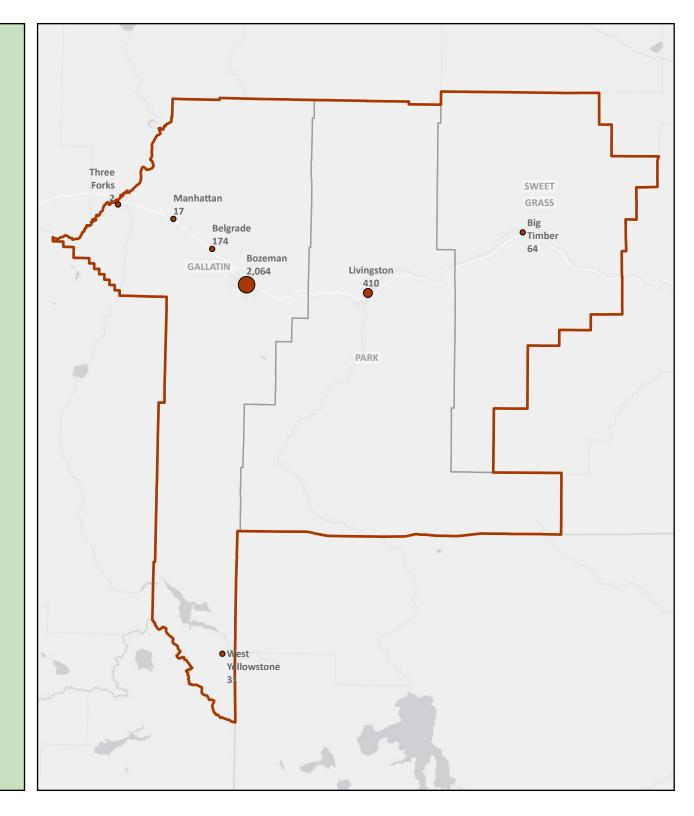
Regional Demographics

2018 Total Population: 129,867 2018 Poverty Pop.*: 17,237

Area (sq. mi.): 7,307

Population Density per sq. mi.: 17.77





Region 9 - Billings

2018 Opened Cases

Total Cases

186 - 450

Division 3

• Less than 186

4,501 - 7,250

Division 1

Attorneys: 28.5 Attorneys: 5.5
Support Staff: 11.5 Support Staff: 1.0
Investigators: 3.0 Investigators: 1.0

Social Workers: 2.0 Contract Attorneys: 51.0

Total Cases Opened FY18: 7,987

· District Cases Opened: 3,557

· Cases Opened Courts of Limited Jurisdiction: 4,430

Number of District Courts: 4

Number of Courts of Limited Jurisdiction: 13

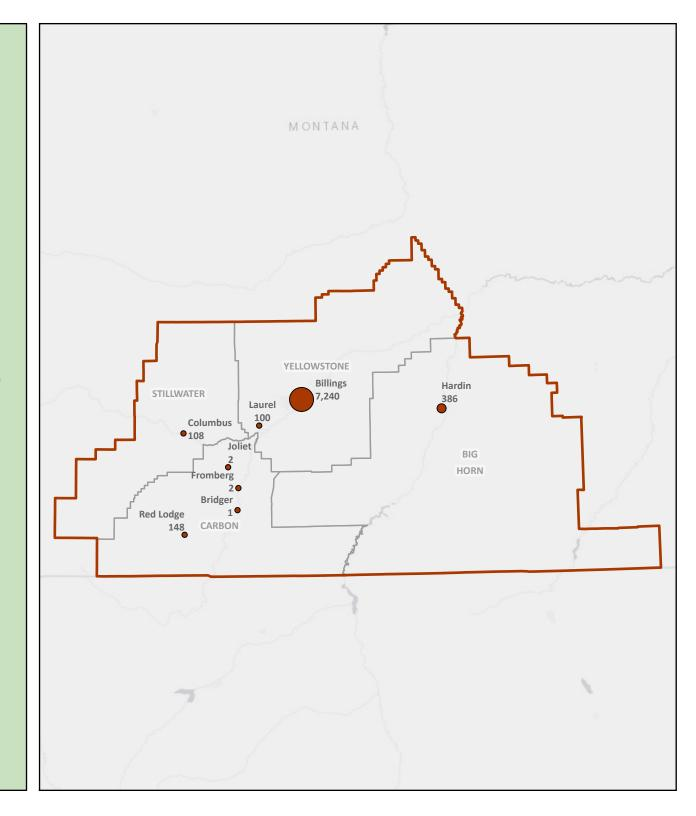
Number of Treatment Courts: 6

Regional Demographics

2018 Total Population: 198,872 2018 Poverty Pop.*: 22,738 Area (sq. mi.): 11,530

Population Density per sq. mi.: 17.25





Region 10 - Glendive

2018 Opened Cases

Total Cases

186 - 450

• Less than 186

Division 1

Attorneys: 3.0 Support Staff: 1.5 Investigators: 1.0

Social Workers: 0.0 Contract Attorneys: 32.0 Division 3

Attorneys: 0.0 Support Staff: 0.0 Investigators: 0.0

Total Cases Opened FY18: 803

· District Cases Opened: 496

· Cases Opened Courts of Limited Jurisdiction: 307

Number of District Courts: 8

Number of Courts of Limited Jurisdiction: 19

Number of Treatment Courts: 1

Regional Demographics

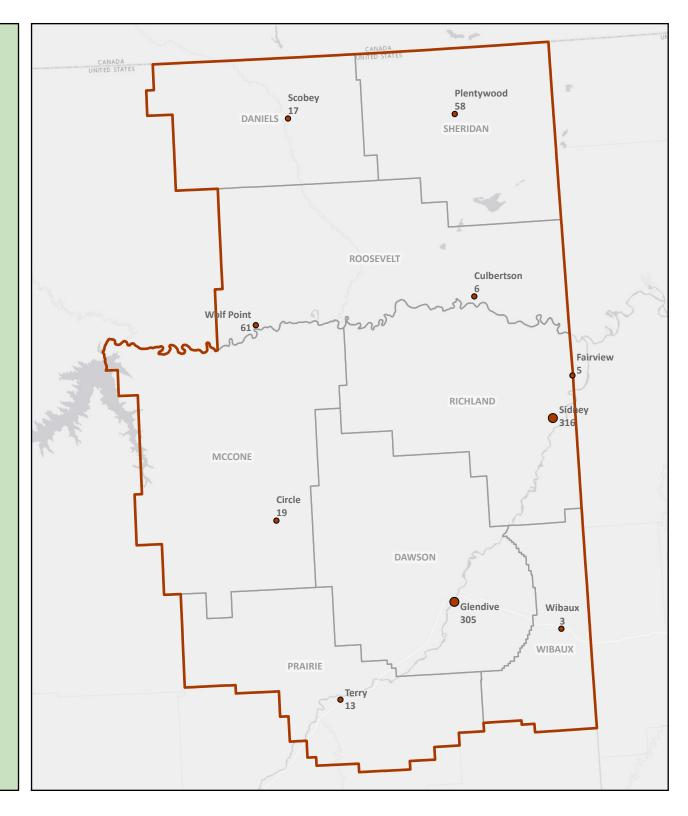
2018 Total Population: 40,919 2018 Poverty Pop.*: 6,363 Area (sq. mi.): 15,304

Population Density per sq. mi.: 2.67

*Source for Poverty: American Community Survey (ACS) Total poverty (including < 18 yrs. of age)

Current release Oct. 2018





Region 11 - Miles City

2018 Opened Cases

Total Cases

186 - 450

• Less than 186

Division 1

Attorneys: 3.0
Support Staff: 1.0
Investigators: 1.0

Social Workers: 0.0 Contract Attorneys: 32.0

Division 3

Attorneys: 0.0 Support Staff: 0.0 Investigators: 0.0

Total Cases Opened FY18: 687

· District Cases Opened: 428

· Cases Opened Courts of Limited Jurisdiction: 259

Number of District Courts: 7

Number of Courts of Limited Jurisdiction: 16

Number of Treatment Courts: 1

Regional Demographics

2018 Total Population: 29,403 2018 Poverty Pop.*: 2,267 Area (sq. mi.): 22,920

Population Density per sq. mi.: 1.28



